

# **6015**Hydraulic Mining Shovel

## **Technical Specifications**

Configurations and features may vary by region. Please consult your Cat® dealer for availability in your area.

#### **Table of Contents**

dercarriage3
erator Environment
Conditioning System
imal Pass Match with Cat Trucks
se Unit Dimensions4
pping Dimensions5
rking Range6
cket Specifications and Compatibility
t



Diesel Engines – Tier 1		
Make and Model	Cat® C27	
Rated Speed	1800 min <sup>-1</sup>	1,800 rpm
Gross Power – SAE J1995:2014	606 kW	812 hp
Net Power – ISO 9249:2007	599 kW	803 hp
Number of Cylinders (each engine)	12	
Bore	137.2 mm	5.4 in
Stroke	152.4 mm	6.0 in
Displacement	27 L	1,648 in <sup>3</sup>
Aspiration	Turbocharged and air-to-air aftercooled	

- Equivalent to U.S. EPA Tier 1 emission standards.
- Net power tested per ISO 9249 is the power available at the flywheel when the engine is equipped with alternator, cooling, air intake, and exhaust systems, with minimum fan losses.

Diesel Engines – Tier 2 (Chin	a Nonroad S	Stage III)
Make and Model	Cat C27	
Rated Speed	1800 min <sup>-1</sup>	1,800 rpm
Gross Power – SAE J1995:2014	626 kW	839 hp
Net Power – ISO 9249:2007	618 kW	829 hp
Number of Cylinders (each engine)	12	
Bore	137.2 mm	5.4 in
Stroke	152.4 mm	6.0 in
Displacement	27 L	1,648 in <sup>3</sup>
Aspiration	Turbocharged and air-to-air aftercooled	

- Meets China Nonroad Stage III emission standards, equivalent to U.S. EPA Tier 2.
- Net power tested per ISO 9249 is the power available at the flywheel when the engine is equipped with alternator, cooling, air intake, and exhaust systems, with minimum fan losses.

Diesel Engines – Tier 4 Final		
Make and Model	Cat C27	
Rated Speed	1800 min <sup>-1</sup>	1,800 rpm
Gross Power – SAE J1995:2014	615 kW	824 hp
Net Power – ISO 9249:2007	606 kW	812 hp
Number of Cylinders (each engine)	12	
Bore	137.2 mm	5.4 in
Stroke	152.4 mm	6.0 in
Displacement	27 L	1,648 in <sup>3</sup>
Aspiration	Turbocharged and air-to-air aftercooled	

- Meets U.S. EPA Tier 4 Final and EU Stage V emission standards.
- Net power tested per ISO 9249 is the power available at the flywheel when the engine is equipped with alternator, cooling, air intake, and exhaust systems, with minimum fan losses.

<b>Electrical System</b>	
System Voltage	24 V
Batteries in Series/Parallel Installation	4 × 200 Ah – 12 V each 150 A – 24 V in total

Operating Weights				
6015 with Backhoe Attachment (BH)				
Standard Track Pads	700 mm	2 ft 4 in		
Operating Weight*	140 000 kg	308,000 lb		
Ground Pressure	16.3 N/cm <sup>2</sup>	23.6 psi		

<sup>\*</sup>Operating weight includes: base machine, front attachment, 700 mm (28 in) track pads, 8.1 m³ (10.6 yd³) standard rock bucket, 100% fuel and lubricants.

Fuel Tank Capacity	1700 L	449 gal
Hydraulic Oil Tank Capacity	956 L	253 gal
Total Volume of Hydraulic Oil	1752 L	463 gal
Engine Oil	87 L	23 gal
Engine Coolant	165 L	44 gal
Both Swing Drives and Reservoir	38 L	10 gal
Travel Gearbox	2 × 20 L	2 × 5.3 gal
Grease Tank Capacity	68 L	18 gal
Hydraulic System		
Main Pumps	3 × variable	swash
	plate pumps	
Maximum Oil Flow	1544 L/min	407 gal/min
Maximum Pressure, Attachment	320 bar	4,641 psi
Maximum Pressure, Travel	320 bar	4,641 psi
Swing Pumps	$1 \times \text{variable swash}$	
	plate pumps	
Maximum Oil Flow	479 L/min	127 gal/min
Maximum Pressure	365 bar	5,294 psi
Hydraulic Oil Cooling		
Maximum Oil Flow of Cooling Pumps	1075 L/min	284 gal/min
Number of Fans	2	
Diameter of Fans	1016 mm	40 in
Fan Speed	Thermostatic controlled	cally
Cooling System	Fully indepe	ndent
Swing System		
Swing Drives	Two compact planetary transmissions with axial piston motors	
Parking Brake	Wet multiple-disc brake, spring-loaded/hydraulically released	
Maximum Swing Speed	4.9 rpm	
Swing Ring	Cross roller bearing with sealed internal gearing	
Swing Circuit	Closed-loop	with torque

control

Undercarriage			
Travel Speed (two stages)			
1st Stage – Maximum	2.6 km/h	1.6 mph	
2nd Stage – Maximum	3.7 km/h	2.3 mph	
Maximum Tractive Force	877 kN	197,157 lbf	
Maximum Drawbar Pull	800 kN	179,847 lbf	
Gradeability of Travel Drives – SAE J1309	38°/78% approximate		
Maximum Machine Inclination – Travel	23°/42%		
Track Pads (each side)	46		
Track Rollers (each side)	9		
Carrier Rollers (each side)	3		
Travel Drives (each side)	Planetary transmission with two-stage axial piston motor		
Parking Brake	Wet multiple disc brake, spring loaded/hydraulically released		
Operator Environment			
Operator's Eye Level ISO 3411:2007	3.56 m	11 ft 8 in	
Spectator Sound Power Level (L <sub>WA</sub> ) ISO 6395:2008*	114.0 dB(A	)	
Operator Sound Pressure Level (L <sub>WA</sub> ) ISO 6396:2008*	70.5 dB(A)		
Operator Protective Guard (front and top guard)	ISO 10262:	1998 Level II	
*Measurement was conducted at 70% of	of the maxim	um engine	

<sup>\*</sup>Measurement was conducted at 70% of the maximum engine cooling fan speed. The sound level may vary at different engine cooling fan speeds. The cab was properly installed and maintained. The measurement was taken with the cab doors and windows closed. NOTE: The dynamic sound power level and sound pressure level uncertainty is  $\pm 2$  dB(A).

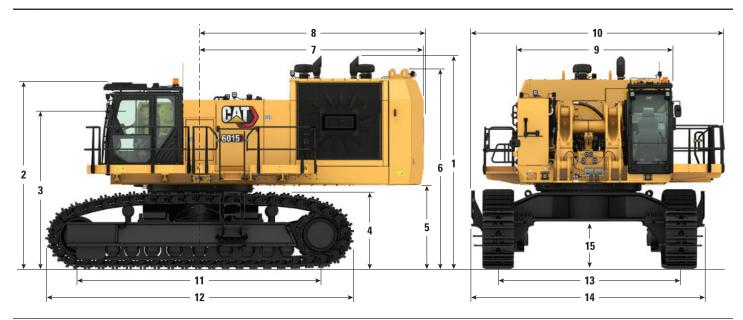
#### **Air Conditioning System**

The air conditioning system on this machine contains the fluorinated greenhouse gas refrigerant R134a (Global Warming Potential = 1430). The system contains 2.1 kg (4.63 lb) of refrigerant, which has a CO<sub>2</sub> equivalent of 3.003 t (3.3102 U.S. tons) per engine.

Optimal Pass Match with Cat Trucks					
	773	775	777		
Cat 6015	4	5	7		

#### **Base Unit Dimensions**

All dimensions are approximate.




	3.4 m (1	1 ft 2 in)
1 Height Overall	4880 mm	16 ft 0 in
2 Height Top of Rock Guard	4250 mm	13 ft 11 in
<b>3</b> Operator Eye Level*	3560 mm	11 ft 8 in
4 Height of Tracks	1800 mm	5 ft 11 in
<b>5</b> Clearance Under Counterweight	1940 mm	6 ft 4 in
<b>6</b> Height to Top of Counterweight	4570 mm	15 ft 0 in
7 Tail Overhang	5120 mm	16 ft 10 in
8 Tail Swing Radius	5180 mm	17 ft 0 in
<b>9</b> Width of Counterweight	3780 mm	12 ft 5 in
<b>10</b> Width Overall @ 700 mm (2 ft 4 in)	5689 mm	18 ft 8 in
11 Length from Sprocket Center to Idler Center	5520 mm	18 ft 2 in
2 Crawler Length	7000 mm	23 ft 0 in
3 Track Gauge	4100 mm	13 ft 5 in
4 Width of Undercarriage	5310 mm	17 ft 5 in
15 Ground Clearance Under Carbody Frame	1080 mm	3 ft 7 in

<sup>\*</sup>Per ISO 3411, using the moderate operator dimensions.

#### **Shipping Dimensions**

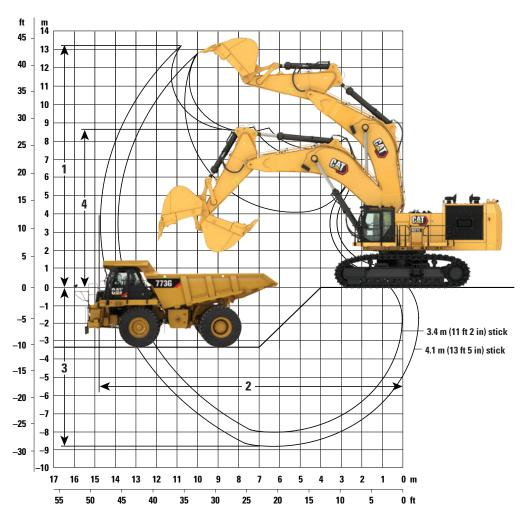
All dimensions are approximate.



	With 3.4 m (11 ft 2 in) Stick		With 4.1 m (13 ft 5 in) Stick	
1 Machine Height:				
With Boom/Stick/Bucket Installed	6400 mm	23 ft 0 in	6770 mm	22 ft 3 in
With Boom/Stick Installed	5920 mm	19 ft 5 in	6250 mm	20 ft 6 in
With Boom Installed	4780 mm	15 ft 8 in	4780 mm	15 ft 8 in
1a Height Exhaust Pipes	4880 mm	16 ft 0 in	4880 mm	16 ft 0 in
<b>1b</b> Height Air Cleaners	4700 mm	15 ft 5 in	4700 mm	15 ft 5 in
2 Machine Length:				
With Boom/Stick/Bucket Installed	15 340 mm	50 ft 4 in	15 200 mm	49 ft 10 in
With Boom/Stick Installed	15 160 mm	49 ft 9 in	15 190 mm	49 ft 10 in
With Boom Installed	12 900 mm	42 ft 4 in	12 900 mm	42 ft 4 in
3 Machine Width	5689 mm	18 ft 8 in	5689 mm	18 ft 8 in
<b>4</b> Upperframe Width:				
<b>4a</b> With Walkways	5430 mm	17 ft 10 in	5430 mm	17 ft 10 ir
<b>4b</b> Without Walkways	3780 mm	12 ft 5 in	3780 mm	12 ft 5 in
<b>5</b> Undercarriage Width	5310 mm	17 ft 5 in	5310 mm	17 ft 5 in

#### **Working Range**

All dimensions are approximate. Additional bucket capacities and wear packages are available upon request.



Boom Option	7.6 m (24 ft 11 in)			
Stick Options	3.4 m (	11 ft 2 in)	4.1 m (	13 ft 5 in)
Digging Forces (ISO)				
Maximum Tearout Force	466 kN	104,761 lbf	404 kN	90,823 lbf
Maximum Breakout Force	538 kN	120,947 lbf	503 kN	113,079 lbf
Working Range				
1 Maximum Digging Height	12.8 m	41 ft 11 in	13.2 m	43 ft 4 in
2 Maximum Digging Reach	13.9 m	45 ft 7 in	14.7 m	48 ft 3 in
3 Maximum Digging Depth	8.0 m	26 ft 3 in	8.8 m	28 ft 10 in
4 Maximum Dump Height	8.5 m	27 ft 11 in	8.6 m	28 ft 3 in
Bucket Type	Standa	Standard Rock		ıt Rock
Bucket Capacity (Standard)	8.1 m <sup>3</sup>	10.6 yd <sup>3</sup>	7.4 m <sup>3</sup>	9.7 yd <sup>3</sup>

#### **Bucket Specifications and Compatibility**

Additional bucket capacities and wear packages are available upon request.

Backhoe Bucket Options															
												Nominal Material Density**			
	Capa	acity		Outside dth	Inner	Width	Wei	ight*	GET	Tips	Wear Package Type	3.4 m (11 ft 2 in) Stick		4.1 m (13 ft 5 in) Stick	
Classification	m³	yd³	mm	in	mm	in	kg	lb	System	#		t/m³	lb/yd³	t/m³	lb/yd³
Heavy Rock	5.8	7.6	2154	84.8	1762	69.4	7166	15,798	C70	4	Extreme Duty	2.70	4,570	1.90	3,230
Light Rock	7.4	9.7	2306	91.0	1964	77.3	6134	13,523	C70	4	General Duty	2.20	3,770	1.65	2,760
Heavy Rock	7.4	9.7	2682	105.6	2294	90.3	8313	18,327	C70	5	Extreme Duty	1.95	3,270	1.35	2,270
Standard Rock	8.1	10.6	2682	105.6	2294	90.3	7557	16,660	C70	5	Heavy Duty	1.90	3,230	1.30	2,240
Standard Rock	8.1	10.6	2682	105.6	2294	90.3	8401	18,521	C70	5	Extreme Duty	1.80	3,030	1.20	2,060
Light Rock	8.6	11.2	2682	105.6	2294	90.3	8753	19,297	C70	5	Heavy Duty	1.65	2,760	1.10	1,870
Light Rock	8.9	11.6	2682	105.6	2294	90.3	8130	17,924	C70	5	Heavy Duty	1.65	2,760	1.10	1,870
Coal	10.4	13.6	3040	120.0	2841	111.9	7193	15,858	K150	8	General Duty	1.50	2,540	1.10	1,870
Coal	12.0	15.7	3040	120.0	2841	111.9	8228	18,139	X150	8	General Duty	1.20	2,060	0.80	1,430

 $<sup>{\</sup>bf *Excluding\ tips.}$ 

<sup>\*\*</sup>At 100% fill factor.

## **6015 Standard and Optional Equipment**

#### **Standard and Optional Equipment**

Standard and optional equipment may vary. Consult your Cat dealer for details.

	Standard	Optional
CAT POWER TRAIN		
Cat C27 Engine	✓	
Aftertreatment system	✓	
(used in Tier 4 Final only):		
- Diesel Oxidation Catalyst (DOC)		
<ul><li>NO<sub>x</sub> Reduction System (NRS)</li><li>Non-DEF solution</li></ul>		
Air-to-Air After Cooling (ATAAC)	./	
Turbocharger		
-		
Hydraulically driven radiator fan	<b>√</b>	
Electronically controlled fan speed	✓	
Micro processed engine management	✓	
Heavy-duty air filters	✓	
Two stage fuel filtration with water separator	✓	
Starting aid – automatic ether	✓	
Exhaust system heat shields	✓	
Dual 24 V electric starters	✓	
Automatic engine idle shut down	✓	
Aluminum cooling package		<b>√</b>
Mesabi cooling package		
HYDRAULICS		·
Power Management System with	<u> </u>	
integrated controls:	•	
- Flow-on-demand management of		
implement/travel (3) and swing (1) pumps		
<ul> <li>Load Enhanced Anticipatory Control</li> </ul>		
(LEAC) to prevent engine lug		
- Proportional Priority Pressure		
Compensating (PPPC) technology		
prioritizes pump flow and pressure to individual functions (boom, stick, and		
bucket) during simultaneous operations		
Pressure cut-off for main pumps	✓	
Cooling of pump transmission gear oil	✓	
Closed loop swing circuit	✓	
Automatic swing holding brake	✓	
Pressure testing points	✓	
Full-flow high-pressure filters (200 μm),	✓	
main pumps		
Full-flow filters (20 μm), return circuit	✓	
Full-flow filters (6 µm), cooling	✓	
return circuit		
Pressure filters (16 μm), servo circuit	✓	
Swing charge filters (15 µm)	✓	
Pump case return screens (125 μm)	✓	
Boom float valves and	$\checkmark$	
regeneration circuit		

	Standard	Optional
ELECTRICAL SYSTEM		
Four maintenance-free batteries	✓	
Lockable battery isolator switch	$\checkmark$	
14 LED high-brightness working flood lights	✓	
5 LED service lights	✓	
Two electric horns	✓	
UNDERCARRIAGE		
Positive Pin Retention (PPR2) sealed and greased track design	✓	
HD tracks with cast double-grouser track pads	✓	
700 mm (2 ft 4 in) wide track pads		✓
900 mm (3 ft 0 in) wide track pads		✓
1000 mm (3 ft 3 in) wide track pads		✓
Belly plate for additional undercarriage protection		✓
Track guards – full		✓
Track guards – center		✓
HD fixed axle rollers	✓	
HD fixed axle idlers	✓	
HD undercarriage protection:		
- Propel motor guard	✓	
– Propel tube guards	✓	
– Slew bearing lube line protection	✓	
- Propel gearcase cover guard		✓
Automatic hydraulic retarder valve	✓	
Acoustic travel alarm (forward and reverse)	✓	
Travel motor covers with service doors	✓	
Hardened running surfaces of sprockets, idlers, rollers and track chain links	✓	
Fully hydraulic self-adjusting track tensioning system with accumulator	✓	
AUTOMATIC LUBRICATION SYSTEM		
Grease container, 68 L (18 gal) capacity	✓	
Grease is automatically applied to all attachment pivot points and slew bearing (except bucket linkage)	✓	
	continued on	next page)

(continued on next page)

## **6015 Standard and Optional Equipment**

#### Standard and Optional Equipment (continued)

Standard and optional equipment may vary. Consult your Cat dealer for details.

	Standard	Optional
OPERATOR ENVIRONMENT		- <b>,</b>
Single HVAC system	✓	
Pressurized cab with positive filtration	✓	
Travel control pedals with removable hand levers	✓	
Pneumatically cushioned and multi adjustable comfort seat with:  Seat heating  Lumbar support  Two-point safety belt  Head and arm rests	✓	
Sliding upper door window	✓	
Removable lower windshield with in cab storage	✓	
Independently adjustable seat consoles with integrated joysticks	✓	
Neutral lever (lock out) for all controls	✓	
Two power outlets, 10 amp total		
Electronic-Hydraulic Servo Control	✓	
Joystick controls alternate patterns (ISO/JIS, BHL, MHI, KOBE, or SCM)	✓	
FM/AM radio with MP3 auxiliary port	✓	
Sliding side window	✓	
Wiper/washer for lower and upper windshield	✓	
Roller blind at windshield	✓	
Color LCD 7" (178 mm) touchscreen display includes:  - Service parameters for engine, hydraulics, and lubrication  - Event and diagnostic annunciation  - Gauges for engine speed, engine oil pressure, hydraulic oil temperature  - Preventative maintenance  - Trip total  - Lifetime totals	<b>√</b>	
Fixed access ladder	<b>√</b>	
Powered 45° access stairway		<b>√</b>
Heated cab mirror	<b>√</b>	
Camera monitoring system (two cameras and additional color display)		✓
Document storage	✓	

	Standard	Optional
BACKHOE ATTACHMENT		
Boom 7.6 m (24 ft 11 in)	✓	
Stick 3.4 m (11 ft 2 in)		✓
Stick 4.1 m (13 ft 5 in)		✓
Frontless base machine (no boom, no stick, no linkage)		✓
Boom and stick thermally stress relieved after welding	✓	
Bucket wear package	✓	
CAT TECHNOLOGY		
Cat Product Link™ Elite (Cellular)		✓
Cat Product Link Elite (Satellite)		✓
Cat Product Link Elite (No radio)		✓
Cat MineStar™ Solutions Ready	✓	
COLD WEATHER		
Cold Weather Package (120 V):  – Fuel preheater  – Engine coolant heater  – External power source required, 60 Hz		✓
Cold Weather Package (240 V):  - Fuel preheater  - Engine coolant heater  - External power source required, 50 Hz	:	<b>√</b>
	(continued on	next page)

## **6015 Standard and Optional Equipment**

#### Standard and Optional Equipment (continued)

Standard and optional equipment may vary. Consult your Cat dealer for details.

	Standard	Optional
SERVICE AND MAINTENANCE		
Engine oil exchange interval – 500 hours	✓	
Hydraulic oil change interval – 5,000 hours	✓	
Final and swing drive maintenance interval (500 hours)	✓	
S·O·S <sup>SM</sup> sampling ports	✓	
Pilot pressure monitoring via Electronic Technician (ET)	✓	
Centralized service area accessible from ground level for:  – Diesel fuel  – Grease	✓	
Cat battery charging connector	✓	
Indicator light for grease	✓	
Cat Bio HYDO™ Advanced hydraulic fluid		✓
High temperature lubricant		✓
Standard lubricant		✓
Low temperature lubricant		✓
Jump start receptacle	✓	

	Standard	Optional
SAFETY AND SECURITY		
Emergency stop switches: one in cab, three in engine module, one pull rope accessible from ground level	✓	
Operator Protective Guard (front guard)		✓
Operator Protective Guard (top guard)	✓	
Laminated front upper window and tempered glass other windows	✓	
Glass-breaking safety hammer	✓	
MISCELLANEOUS		
ISO or ANSI decals	✓	

For more complete information on Cat products, dealer services, and industry solutions, visit us on the web at **www.cat.com** 

© 2021 Caterpillar All rights reserved

Materials and specifications are subject to change without notice. Featured machines in photos may include additional equipment. See your Cat dealer for available options.

CAT, CATERPILLAR, LET'S DO THE WORK, their respective logos, "Caterpillar Corporate Yellow," the "Power Edge" and Cat "Modern Hex" trade dress as well as corporate and product identity used herein, are trademarks of Caterpillar and may not be used without permission.

AEXQ3041 (07-2021) Build Number: 04B (Global)

